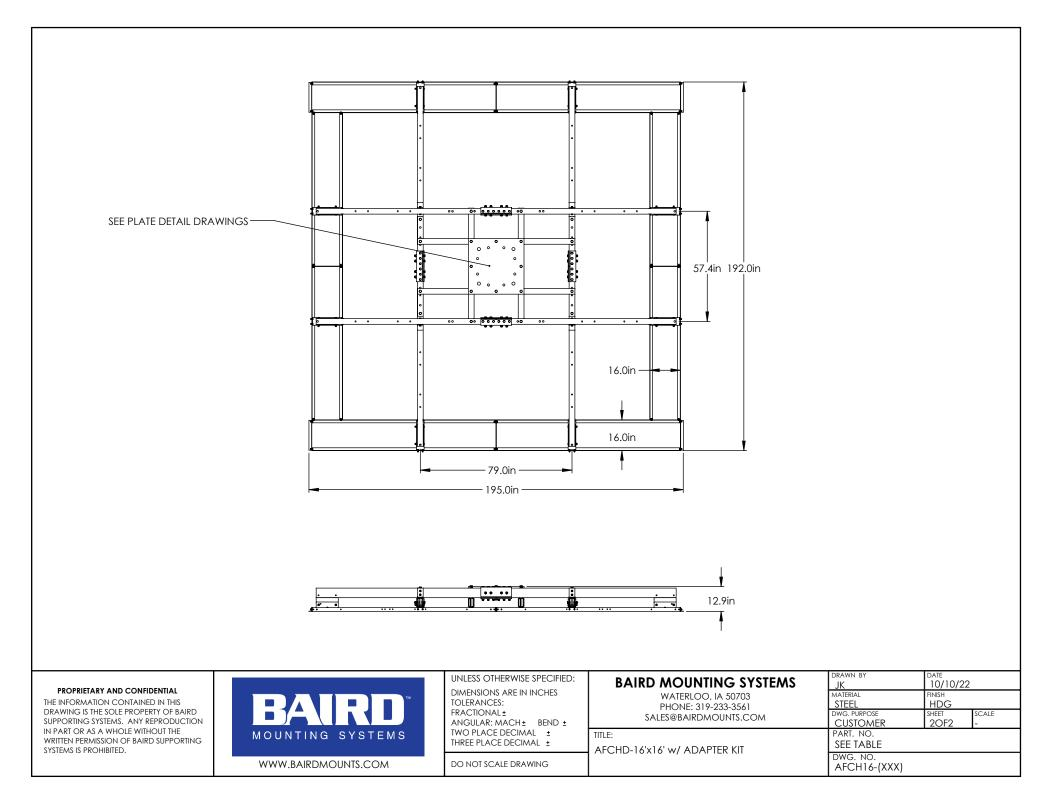
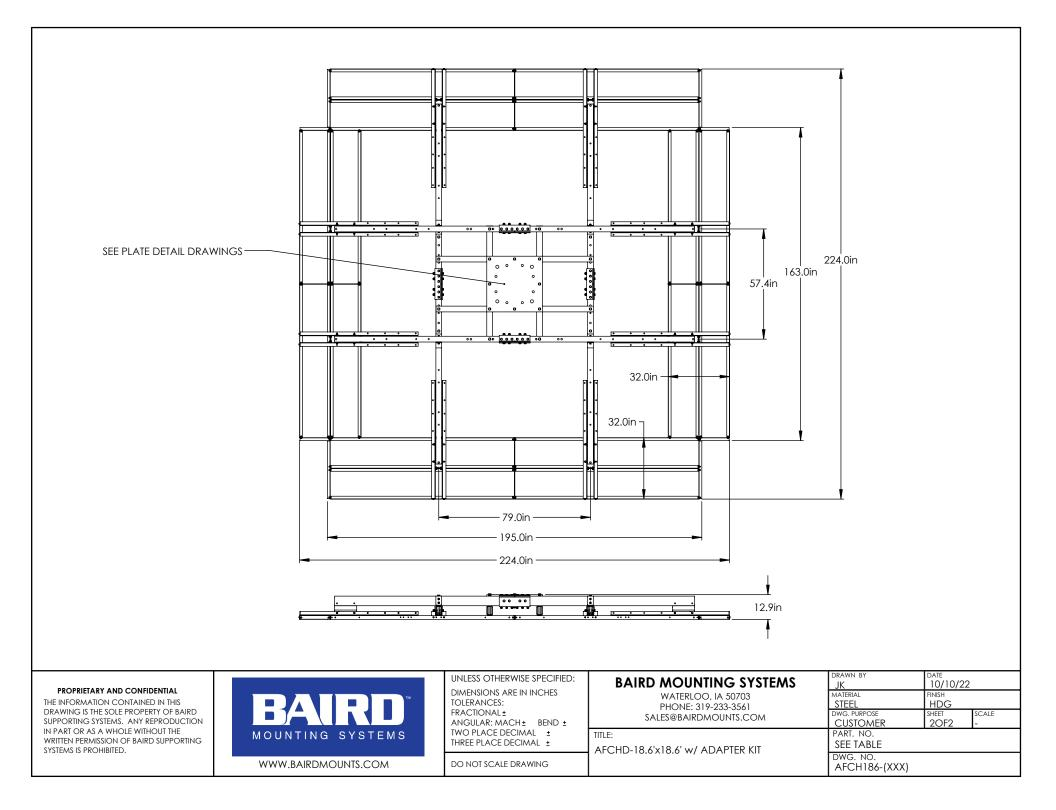
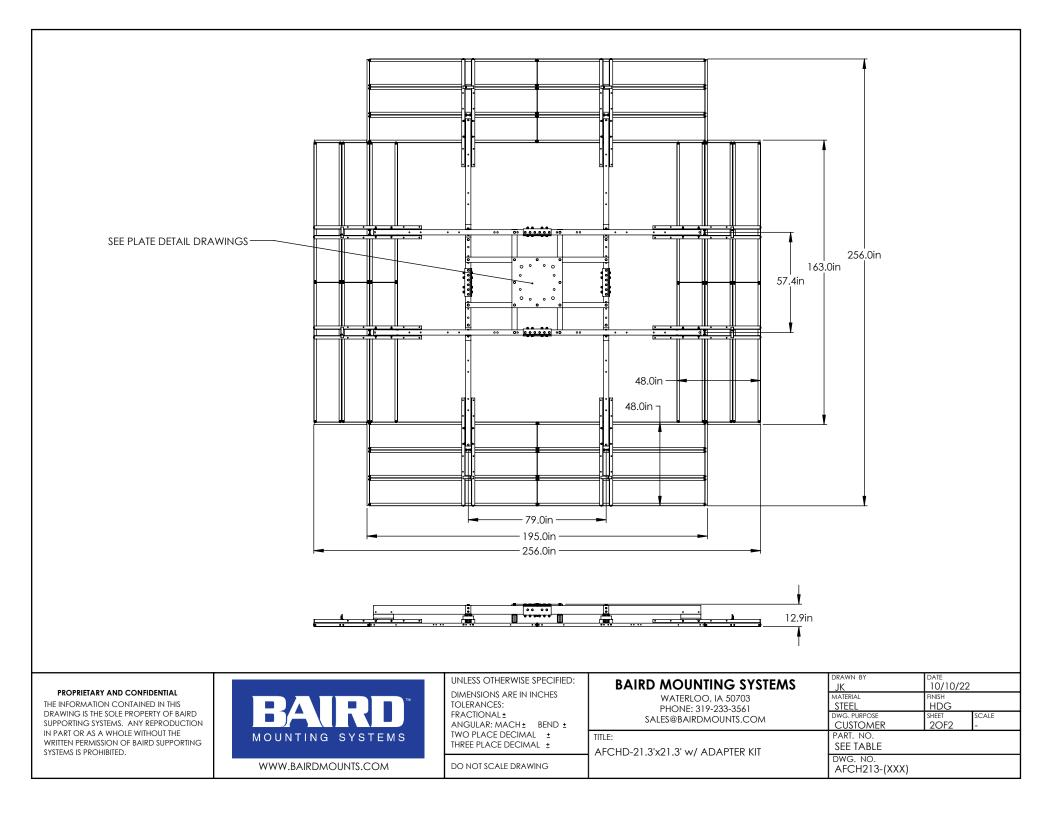
	PART NO.	ADAPTER KIT	WEIGHT
	AFCH16-(XXX)	(XXX)	2350 lbs.
		DETAIL PAGES FOR ADA	PTER PLATES
PROPRIETARY AND CONFIDENTIAL THE INFORMATION CONTAINED IN THIS DRAWING IS THE SOLE PROPERTY OF BAIRD SUPPORTING SYSTEMS. ANY REPRODUCTION IN PART OR AS A WHOLE WITHOUT THE WRITTEN PERMISSION OF BAIRD SUPPORTING SYSTEMS UPPORTING SYSTEMS UPPORTING	ES WATERLOO, IA 50703 PHONE: 319-233-3561 SALES@BAIRDMOUNTS.COM	DRAWN BY JK MATERIAL STEEL DWG, PURPOSE CUSTOMER PART, NO. SEE TABLE	DATE 10/10/22 FINISH HDG SHEET SCALE 10F2 -
SYSTEMS IS PROHIBITED. WWW.BAIRDMOUNTS.COM DO NOT SCALE DRAWING	AFCHD-16'x16' w/ ADAPTER KIT	DWG. NO. AFCH16-(XXX)	



		PART NO.	ADAPTER KIT	WEIGHT
		AFCH186-(XXX)	(XXX) TAIL PAGES FOR ADAF	2805 lbs.
PROPRIETARY AND CONFIDENTIAL THE INFORMATION CONTAINED IN THIS DRAWING IS THE SOLE PROPERTY OF BAIRD SUPPORTING SYSTEMS. ANY REPRODUCTION IN PART OR AS A WHOLE WITHOUT THE WRITTEN PERMISSION OF BAIRD SUPPORTING SYSTEMS IS PROHIBITED.	S DIMENSIONS ARE IN INCHES TOLERANCES: FRACTIONAL ± ANGULAR: MACH ± BEND ± TWO PLACE DECIMAL ± TITLE: THREE PLACE DECIMAL ±	WATERLOO, IA 50703 PHONE: 319-233-3561 ALES@BAIRDMOUNTS.COM	DRAWN BY JK MATERIAL STEEL DWG, PURPOSE CUSTOMER PART, NO, SEE TABLE	DATE 10/10/22 FINISH HDG SHEET 10F2 -
STOLEND BTROUDDLED.		TIO,0 W/ ADAI ILN NII	DWG. NO.	



PART NO. ADAPTER KIT	WEIGHT
AFCH213-(XXX) (XXX) SEE PLATE DETAIL PAGES FOR AD/	3015 lbs.



			PART NO.	ADAPTER KIT	WEIGHT
			AFCH24-(XXX)	(XXX)	3225 lbs.
				TAIL PAGES FOR ADA	
RD	BAIRD	UNLESS OTHERWISE SPECIFIED: DIMENSIONS ARE IN INCHES TOLERANCES: FRACTIONAL ±	BAIRD MOUNTING SYSTEMS WATERLOO, IA 50703 PHONE: 319-233-3561 SALES@BAIRDMOUNTS.COM	DRAWN BY JK MATERIAL STEEL DWG, PURPOSE	DATE 10/10/22 FINISH HDG SHEETSCALE
CTION		ANGULAR: MACH ± BEND ± TWO PLACE DECIMAL ±		CUSTOMER PART. NO.	10F2 -
	MOUNTING SYSTEMS WWW.BAIRDMOUNTS.COM	THREE PLACE DECIMAL ±	TITLE: AFCHD-24'x24' w/ ADAPTER KIT	SEE TABLE DWG. NO. AFCH24-(XXX)	

